AQUA GRAZE™



PROJECT FIRM ORDER# TYPE QTY

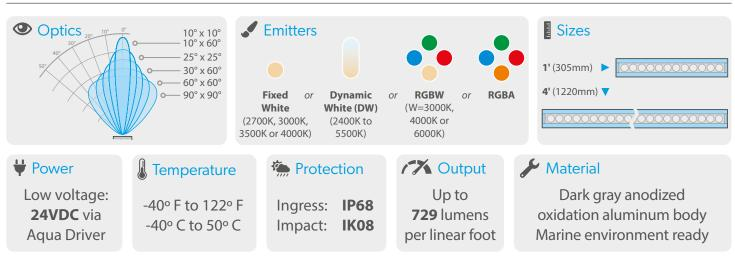


Aqua Graze™ fixtures are high output, submersible linear LED fixtures suitable for use in all aquatic locations down to a depth of 10′ (3m). A range of emitter types, lens options and full UL676 Pool & Spa certification make these fixtures particularly suited for exterior façade washing as well as fountain, pond and landscape applications.

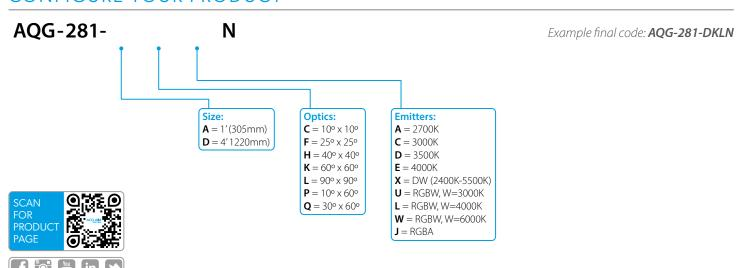
Two length options (1' and 4') are available, both featuring sturdy mount brackets that allow the fixture to be rotated 53° from vertical in either direction. Each fixture is supplied pre-fitted with a 98' (30m) STOW cable ready for long term installation in the most testing environments.

AT A GLANCE

acclaimlighting.com



CONFIGURE YOUR PRODUCT



AQUA GRAZE™



PROJECT	FIRM	ORDER#	TYPE	QTY

SPECIFICATIONS

Emitters	2700K, 3000K, 3500K, 4000K, DW (2400K-5500K), RGBW (W=3000K, 4000K or 6000K) or RGBA
Optics	10° x 10°, 25° x 25°, 40° x 40°, 60° x 60°, 90° x 90°, 10° x 60° or 30° x 60°
Output	Up to 729 lumens per linear foot (3000K, 10° x 60°)
Lumen maintenance	L ₇₀ 150,000 hours (@ 25° C)
Control	0-100% dimming through DMX (via Aqua Driver 150 or 400)
Fixtures per driver	Aqua Driver 150 : up to 4 fixtures; Aqua Driver 400 : up to 8 fixtures (see page 5)
Operating voltage	24VDC, constant current via Aqua Driver 150 or 400. Aqua Drivers require 100-277VAC, 50/60Hz
Power consumption	1' : 12W 4' : 48W
Connection	98' (30m) STOW cable included (sealed at the fixture end, terminal block at the driver end)
Mounting	Two 53° swivel mounting brackets included
Material	Anodized oxidation aluminum body with glass top lens
Finish	Dark gray, marine environment ready
Ambient temperature range	-40° F to 122° F (-40° C to 50° C)
Ingress protection	IP68, submersible to 10' (3m)
Impact protection	IK08, protection against 5 joule impact (40cm distance) - walk over rated
Warranty	5 years, limited
Weight	1' : 1.5 lbs (0.68 kg) 4' : 6 lbs (2.72 kg)
Dimensions	L x W x H: 12" or 48" x 2.56" x 2.95" (305 or 1220 x 65 x 75mm). See also page 4
Certifications	OR CE S

PHOTOMETRICS

For all available IES files, please visit <u>acclaimlighting.com/aqua-graze</u>

Color or color temperature	Lumens	Center Candela	Efficacy (lm/W)	CRI (Ra)	TM30
3000K (10° x 60°)	729	2,090	56	81.4	81.1
RGBW (10° x 60°)	613	1,936	37	_	_




PROJECT)	FIRM	ORDER#	TYPE	QT

RELATED COMPONENTS

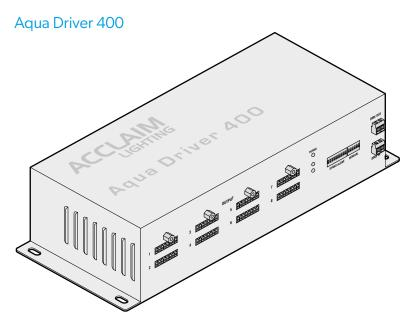
Drivers

Aqua Driver 150



100-277VAC 50/60Hz input, 24VDC plus PWM outputs Supports up to **four** 1' or up to **two** 4' Aqua Graze fixtures

Part # ADR157



100-277VAC 50/60Hz input, 24VDC plus PWM outputs Supports up to **eight** Aqua Graze fixtures (1' or 4')

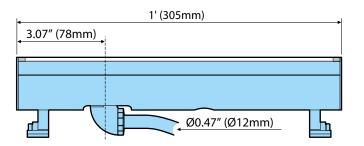
Part # ADR400

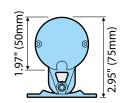


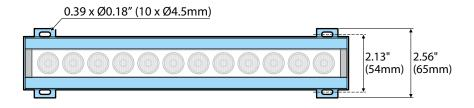


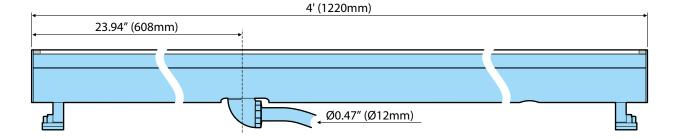
PROJECT FIRM ORDER # TYPE QTY

DIMENSIONS







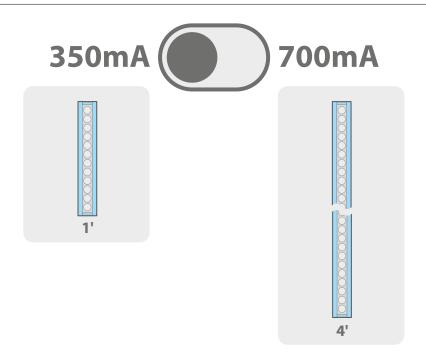




PROJECT FIRM ORDER# TYPE QTY

DRIVER CONNECTIONS

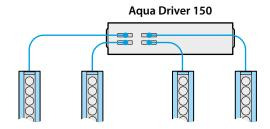
The various sizes of Aqua Graze fixtures use one of two drive currents: 350mA or 700mA. The Aqua Driver modules can either be switched to one current setting or the other. This means that it is not possible to mix 1' and 4' models on the same driver.



Aqua Driver 150

These drivers can supply either:

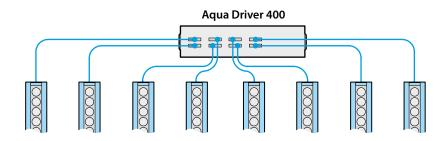
- Up to **four 1'fixtures** at the 350mA setting. or
- Up to two 4' fixtures at the 700mA setting.



Aqua Driver 400

These drivers can supply either:

- Up to **eight 1' fixtures** at the 350mA setting. or
- Up to eight 4' fixtures at the 700mA setting.





AQUA GRAZE™

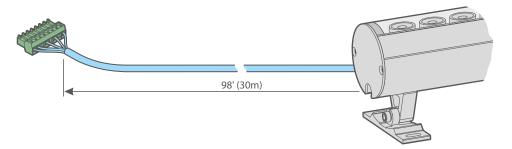


PROJECT FIRM ORDER# TYPE QTY

AQUA GRAZE CABLING

Cables

Each Aqua Graze fixture is fitted with a 98' (30m) STOW cable (**S**ervice, **T**hermoplastic, **O**il and **W**ater resistant). The cable is sealed at the rear of the fixture and has a terminal block at the driver end. The cable can be shortened and re-wired to the terminal block, as necessary. The outer diameter of the STOW cable is 0.47" (12mm).



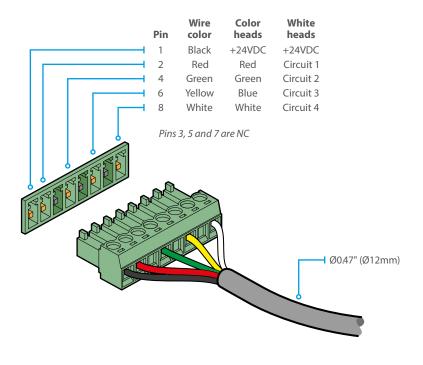
In situations where the Aqua Graze cable is connected to a supply cable before arriving at the driver, ensure the conductors of the supply cable are of sufficient size and that the total cable length (including the Aqua Graze cable) is not exceeded:

Conductor size Maximum length (including Aqua Gr	raze cable)
--	-------------

18 AWG (0.823mm²) Up to 100′ (30m)
14 AWG (2.081mm²) Up to 125′ (38m)
12 AWG (3.309mm²) Up to 150′ (45m)

Cable pinout

Each Aqua Graze cable has five wires connected to an 8-way terminal block:



Mixing white and color Aqua Graze fixtures

Each Aqua Driver module uses switch settings to determine whether the attached fixtures have fixed white or color mixing emitters. The chosen setting is applied to all ports of the driver. However, the electrical characteristics of the ports do not change, only their logical addressing configuration. Therefore, if necessary, it is possible to integrate fixed white fixtures into a driver configured for color mixing.

When a fixed white model is attached to a driver running in color mixing mode, the various white emitter circuits of the fixture will respond individually to the equivalent RGBW/A DMX channel addresses. This behavior can be accommodated by grouping those channels together at the DMX controller.

Note: The restriction on not mixing 1' fixtures (whether fixed white or color mixing) with 4' fixtures still remains.

For full installation details, please refer to the user guide, available for free download here: